
Rossore/ flush with casing EURO DOOR







Types of Applications



Finishes

Primed / Laminated Import

Laminated Suncrest / Matte Lacquer

Wood veneer

What's included

Technical Specifications: 1" Solid Core MDF Door Finish – Designer's choice Frame – Concealed aluminum Design – Designers Choice

Cabinet Knob



L Profile

Cabinet Style Hinge



Frame Profile Finishes



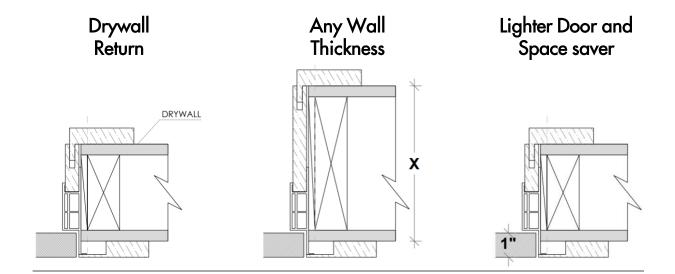
Clear Aluminum Frame



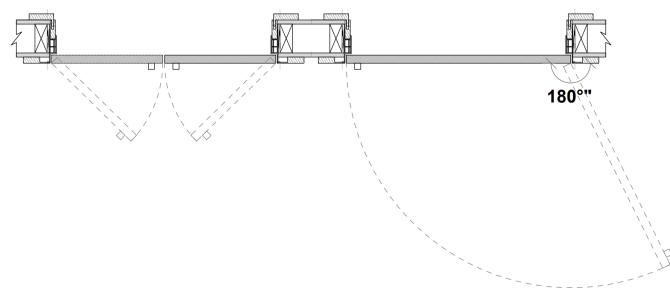
Black Aluminum Frame



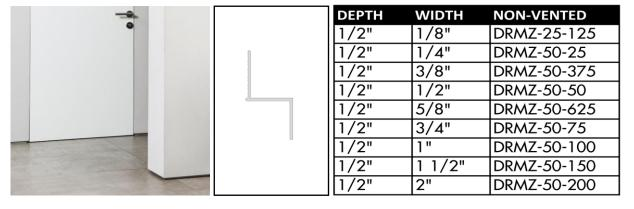
Benefits of Rossore/ euro door



A thinner, economical application for non-walk-in closets



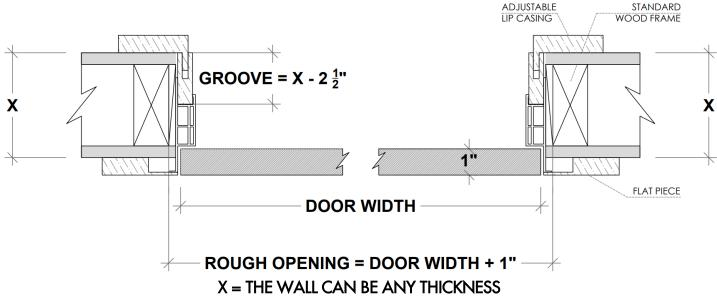
Works with ½" depth reglet (any height). Can be used with 5/8" drywall.



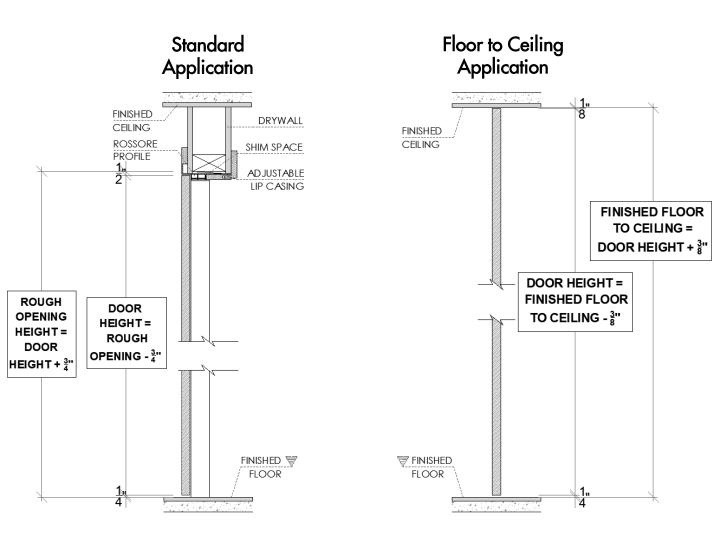
* Fry reglet for reference purposes only, not provided by Dayoris.



Framing Instructions Rossore/ euro door







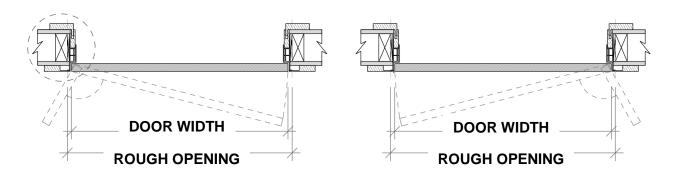
PLEASE ACCOUNT FOR FINISHED FLOOR FOR ALL MEASUREMENTS GIVEN TO DAYORIS.

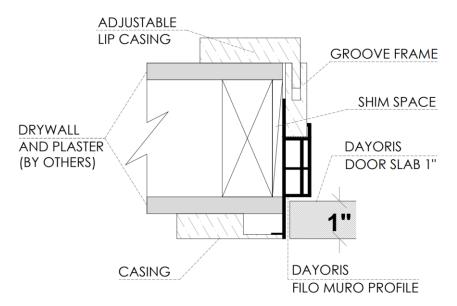


Outswing Application (euro door only available outswing)

Right Hand Outswing

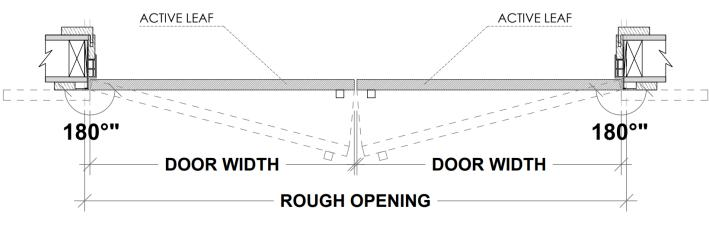
Left Hand Outswing





Double Door Applications

Double Dummy Application (both active)



ROUGH OPENING = (DOOR WIDTH $\times 2$) + 1"



Flush with Drywall with Floating Reveal Application

